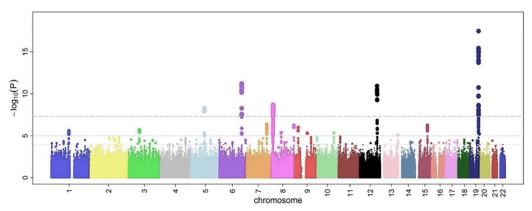
# NGS - variant analysis

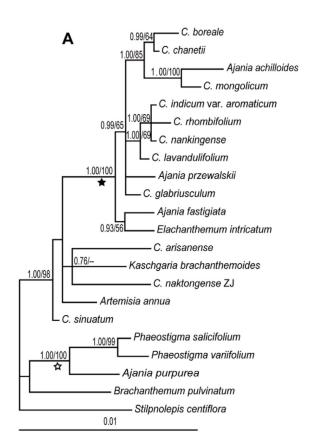
Introduction to variant analysis

# Why study variants?

- Find causes for phenotypic variation
- Understand relatedness



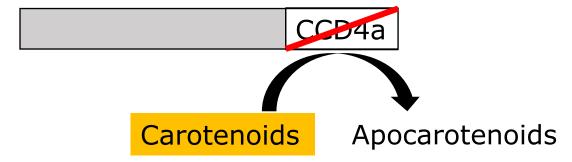
https://en.wikipedia.org/wiki/Genome-wide\_association\_study



#### Mutation

Causes variation
Change in DNA sequence





#### Mutations - causes

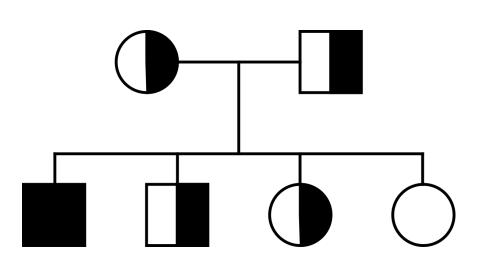
- Repair mistakes
- Unbalanced cell division
- Transposable elements




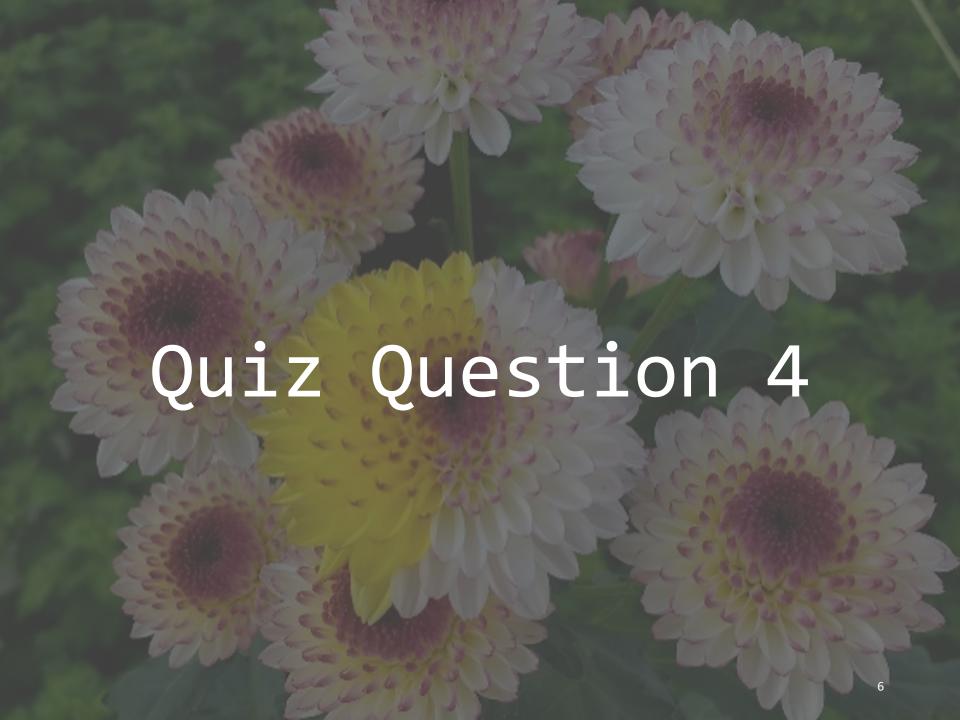
https://nl.wikipedia.org/wiki/Springend\_gen

# Mutations - types

- inherited germline mutation
- cells somatic mutation




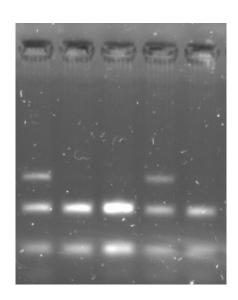




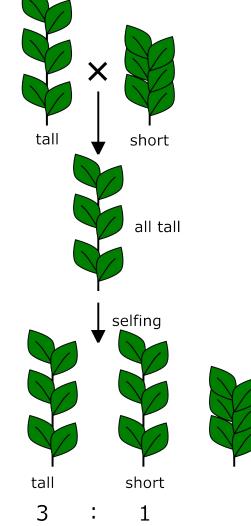
# Detecting variants

- Phenotypic analysis
- Molecular analysis
  - Sequencing









#### Small variants

Single nucleotide variant (SNV)

ATCATGACCGTCA ATCATGTCCGTCA

Insertion/deletion (INDEL)

ATCATGACCGTCA ATCATG---GTCA

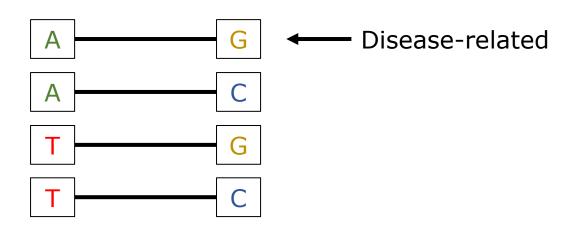
#### Some definitions..

- Variant: any difference that exists between any DNA
- Mutation: a change in DNA
- Polymorpism: variation that is common in a population (often AF > 1%)

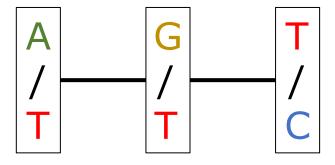
Variant vs polymorphism can be problematic: depends on the population

## Haplotypes

- NGS variants: mostly SNP
- Most SNPs are bi-allelic e.g. [A/T], [G/C]
- Genetic variation is often multi-allelic

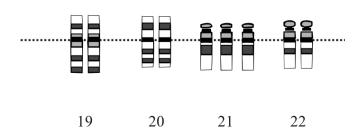


# Quiz Question 5



# Large variants

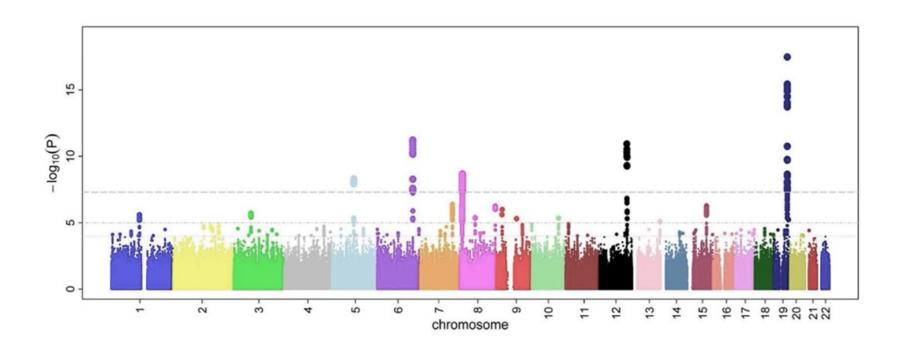
- Structural variance (> 1,000 base pairs)
  - Copy number variation
  - Translocations
  - Inversions
  - Deletions/insertions
- Chromosomal abberation



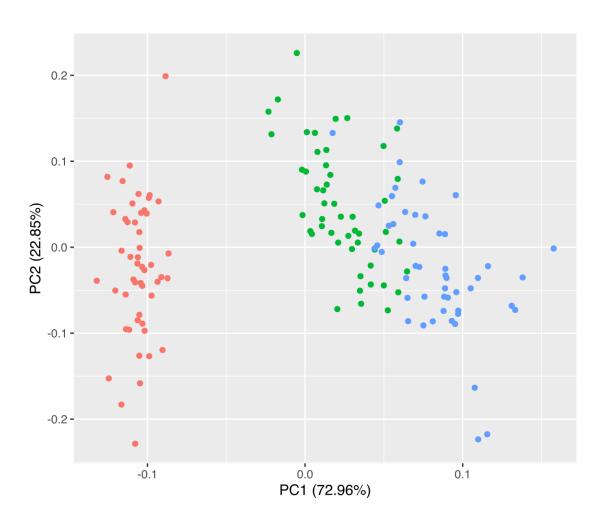
https://en.wikipedia.org/wiki/Aneuploidy



#### Genetic association

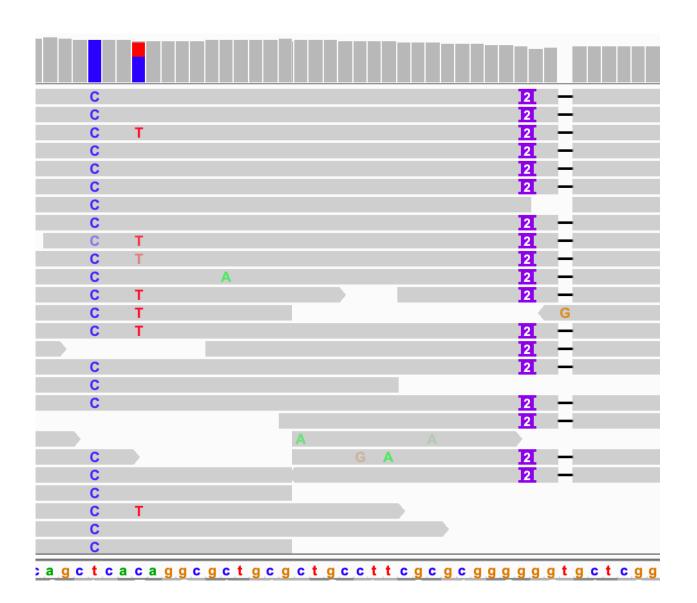


### Relatedness



#### This course

- Inherited (germline) small variants
- Detection by next generation sequencing (NGS)



#### **GATK**

